



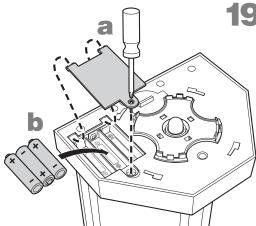


MARNING: CHOKING HAZARD – Small parts. Not for children under 3 years. Please remove everything from the package and compare to the contents shown here. If any items are missing, please contact your local Mattel, Inc. office listed below.
 Keep these instructions for future reference as they contain important information. *Requires 3 AA alkaline batteries, not included. Dolls and fashions not included.* © 2003 Mattel, Inc. El Segundo, CA 90245 U.S.A. All Rights Reserved. Helpline 1 800 524 TOYS.







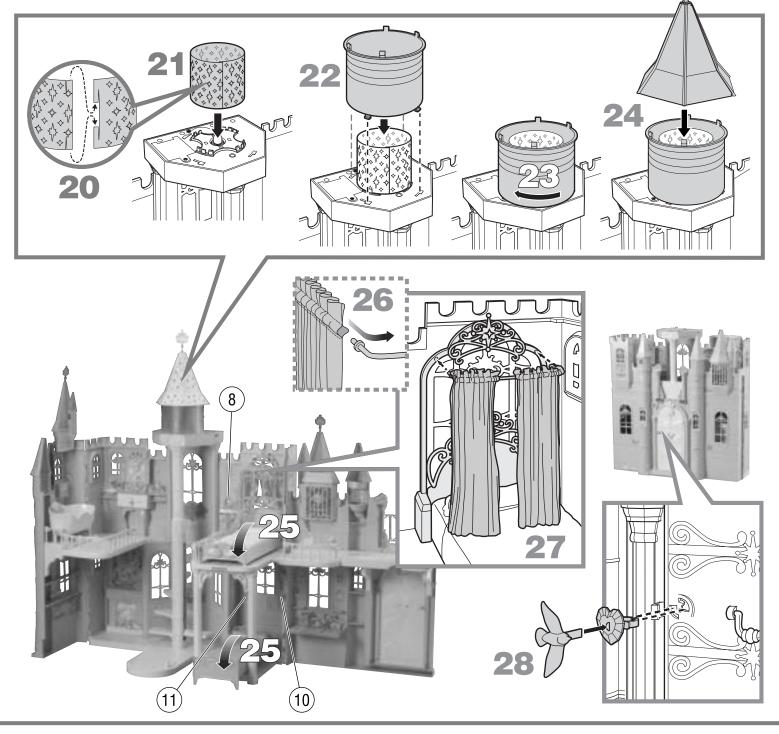



19 Install Batteries

Unscrew 1 battery door screw with Phillips screwdriver (not included), and remove door. Insert 3 AA alkaline batteries as shown. Requires 3 AA alkaline batteries, not included. For longer life, use only alkaline batteries. Dispose of batteries safely. Replace door. Replace batteries when light becomes dim and/or sounds become distorted.

Battery Safety Information:

- 1. Non-rechargeable batteries are not to be recharged.
- Rechargeable batteries are to be removed from the product before they are charged.
 If removable rechargeable batteries are used, they are only to be charged under adult supervision.
 - 4. Do not mix alkaline, standard (carbon-zinc), or rechargeable (nickel-cadmium) batteries.
- 5. Do not mix old batteries and new batteries.
- 6. Only batteries of the same or equivalent type as recommended are to be used.
 7. Be sure to insert batteries with the correct polarities and always follow the toy and battery manufacturers' instructions.
 8. Exhausted batteries are to be removed from the product.
- 9. The supply terminals are not to be short-circuited.
- 10. Dispose of batteries safely.
- 11. Do not dispose of in fire as batteries may explode or leak.

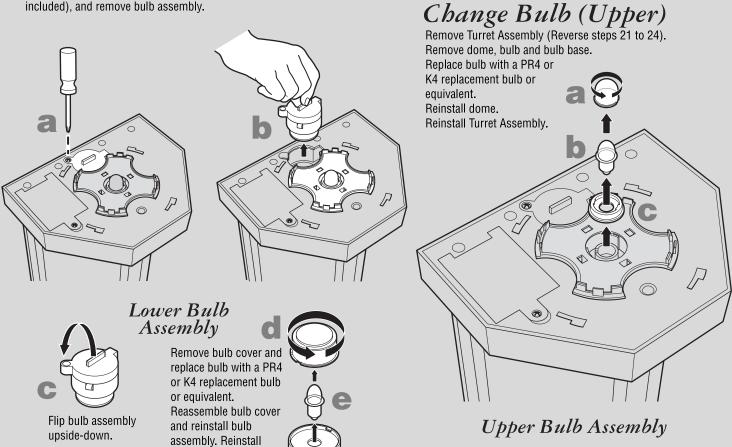


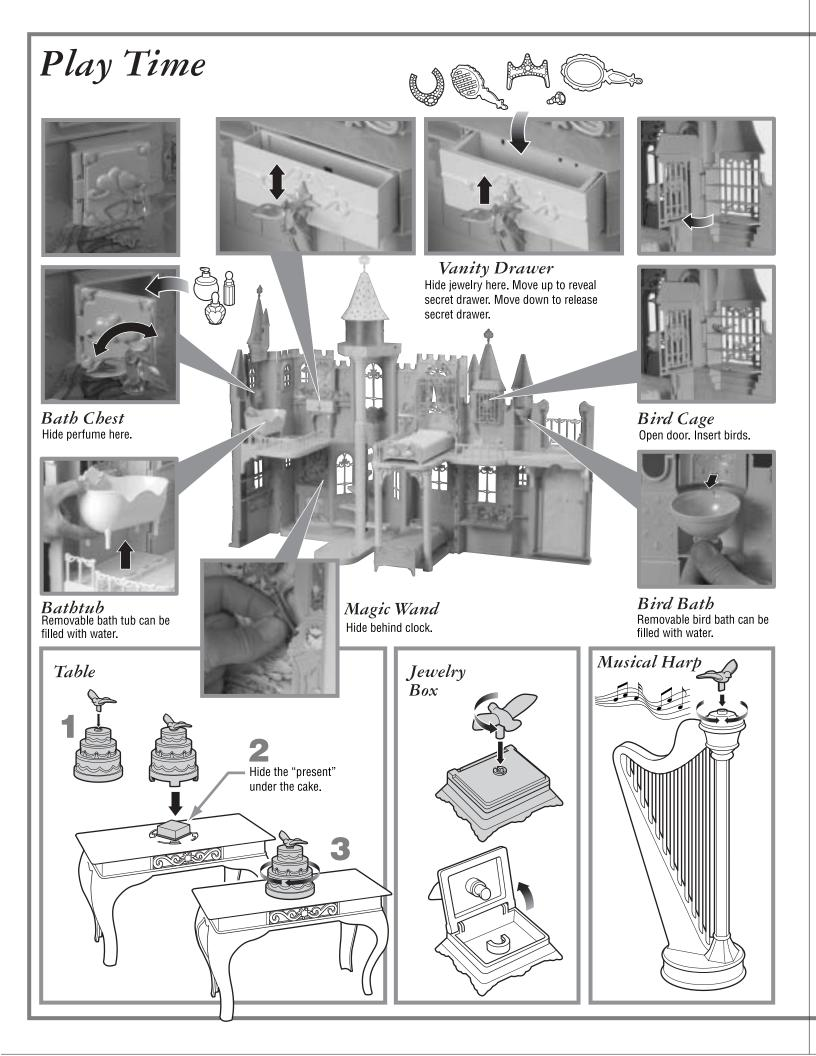


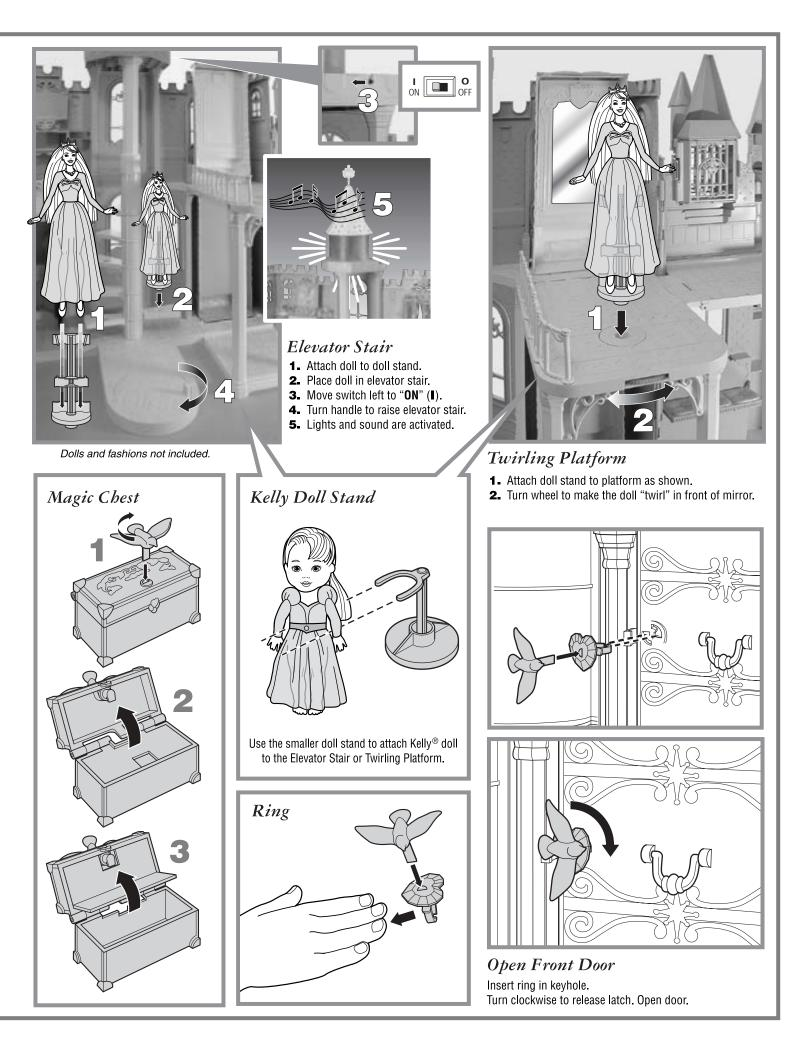
Change Bulb (Lower) Remove Turret Assembly (Reverse steps 21 to 24).


Remove Turret Assembly (Reverse steps 21 to 24). Unscrew 1 bulb cover screw with Phillips screwdriver (not included), and remove bulb assembly.

Turret Assembly.











YOU CAN TELL IT'S MATTELI™ CALL us toll-free or write with any comments or questions about our products or service. Monday-Friday 8:00 a.m. -6:00 p.m. Eastern Time. Outside U.S.A., see telephone directory for Mattel listing. Consumer Relations, Mattel, Inc. 333 Continental Blvd. El Segundo, CA 90245 USA **1 (800) 524-TOYS**

WE ARE DEDICATED TO QUALITY PRODUCTS.

Mattel Canada Inc., Mississauga, Ontario L5R 3W2. You may call us free at 1-800-665-6288. Mattel U.K. Ltd., Vanwall Business Park, Maidenhead SL6 4UB. Helpline 01628500303.

Mattel Australia Pty., Ltd., Richmond, Victoria. 3121.Consumer Advisory Service - 1300 135 312. Mattel East Asia Ltd, Room 1106, South Tower, World Finance Centre, Harbour City, Tsimshatsui, HK, China

Diimport & Diedarkan Oleh: Mattel SEA Ptd Ltd.(993532-P) Lot 13.5, 13th Floor, Menara Lien Hoe, Persiaran Tropicana Golf Country Resort, 47410 PJ. Tel:03-78803817, Fax:03-78803867. Mattel, Inc., El Segundo, CA 90245 U.S.A. Consumer Affairs 1 (800) 524-Toys.



INSTRUCTION SHEET SPECIFICATIONS	
Toy:	Barbie Castle
Toy No.:	D1051
Part No.:	0920
Trim Size:	34 " W x 11 " H
Folded Size:	11 " H x 8.5 " W
Type of Fold:	three folds
# colors:	0.22
Colors:	Disale
Paper Stock:	White Offset
	70 lb.
EDM No.:	015

